SET LAUFEN PRO NORDICS

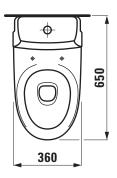
Floorstanding WC combination with cistern without fixing holes for floor fixation 82795.3

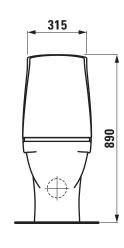


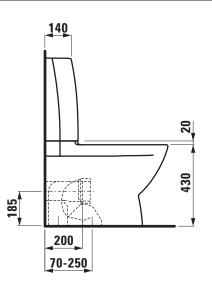
TECHNICAL DATA			
Order no.	82795.3	Mounting acc. excl.	for VARIO-outlet 70 - 160 mm LAUFEN-
Certified to	EN 997		connection, order no. 89009.2
Specification	Washdown for 4,5/3-I-flush, Charge 780		for VARIO-outlet 160 - 250 mm only LAUFEN-
	with cistern flushing mechanism Impuls 720,		connection, order no. 89902.5
	water condensation insulation,	Colours	see colour table
	Dual-Flush (4,5/3-I-flush), water inlet bottom	SPECIFICATION TEXT Floorstanding WC pan washdown LAUFEN PRO NORDICS, sanitary	
	right 1/2" brass		
Special specification	with shut-off valve, Charge 781	ceramic, with cistern Dual-Flush (4,5/3-I-flush)	
Outlet	horizontal	EN 997, 4,5/3-I-flush, dimensions 360 x 650 x 450 mm	
	VARIO, vertical 70 - 250 mm	outlet horizontal, VARIO vertical 70 - 250 mm, back to wall	
Weight	34,5 kg	Special feature: concealed surfaces directing water are fully glazed	
Accessories excl.	Seat and cover, order no. 89095.2	throughout, closed water rim, vacuum checked	
	Seat and cover with automatic lowering system, order no. 89095.3	Further options / accessories: Surface refinement LCC, with shut-off valve option 781, WC seat and cover, 89095.2, WC seat and cover with automatic lowering 89095.3	

Order no. 82795.3

TECHNICAL DRAWINGS / S 1 : 20







L众UFEN